

Add-on radio module WFZ16 / WFZ166

Add-on modules for QUNDIS water meters and external water meters prepared for wireless transmission

The add-on radio module records and processes the counting pulses of mechanical water meters prepared for wireless transmission and transmits the data to a readout system. The add-on radio module is equipped with an optical interface for parameter setting.





Add-on radio modules of the type WFZ16.. are part of the Q AMR system, add-on radio modules of the type WFZ166.. are part of the Q walk-by system. Both variants are used where mechanical water meters prepared for wireless transmission are available, the data of which are to be recorded within one of these systems. These can be meters for hot or cold water.

Functions

- ~ Recording the counting pulses of the mechanical water meter prepared for wireless transmission the add-on module is fixed to
- ~ Monitoring pulse recording
- ~ Processing the pulses and storing consumption data and key date values
- Readout via radio and transmission of the consumption values to a readout unit without direct access to the device
- ~ The radio module does not have its own display
- ~ The transmission period is always given as CET (winter time) the whole year round

Stored data

- ~ Current consumption value
- ~ Due date value
- ~ Due date
- ~ 13 monthly values
- ~ Error code
- ~ Error date

Parameter setting possibilities when using the service software

WFZ16.. WFZ166..

- ~ Due date
- Meter count
- ~ Medium (cold or hot water)
- ~ Device number

WFZ166..

- ~ Time delay (offset) in days to the readout day
- ~ Weekdays without telegram transmission
- ~ Transmission period within one day (e.g. from 8 am to 6 pm CET)
- ~ Changing parameter setting for use in Q AMR system (not reversible)

The measuring devices transmit status information several times a day the whole year round independently of the readout time set.



Special add-on radio modules for mechanical meters prepared for wireless transmission are supplied for different water meter models from different manufacturers.

Manufacturer Water meter series	System	Type designation
QUNDIS GmbH		
WFx30, WMx10	Q AMR Q walk-by	WFZ16.MO* WFZ166.MO*
E. WEHRLE GmbH		
ETK-EAX, ETW-EAX, MTK-OZX, MTW-OZX	Q AMR Q walk-by	WFZ16.MO* WFZ166.MO*
Elster Messtechnik GmbH		
EV-A, MO-A, MOZ-A	Q AMR Q walk-by	WFZ16.EL WFZ166.EL
Deltamess DWWF GmbH		
Delta-AP-Funk-V, Delta-TKS-Funk-V, AMS Funk V	Q AMR Q walk-by	WFZ16.DM WFZ166.DM
AP Funk V, M140 MO-A Funk V	Q AMR Q walk-by	WFZ16.EL WFZ166.EL
Koax 2" Funk V	Q AMR Q walk-by	WFZ16.MO* WFZ166.MO*
Wasser-Geräte GmbH		
WG ETW (MFS), WG UP-Zähler (MFS)	Q AMR Q walk-by	WFZ16.WG WFZ166.WG
Unimeter UP-Zähler	Q AMR Q walk-by	WFZ16.MO* WFZ166.MO*
Allmess GmbH		
System measuring capsule MK +m, system watermeter V +m	Q AMR Q walk-by	WFZ16.AL WFZ166.AL

* The Modularis counter is used both by QUNDIS and by other water meter manufacturers, which means that the modules WFZ16.MO and WFZ166.MO can also be used for these.

Order

The complete order number must be given for the order.

When devices are delivered ex factory, the following parameters are pre-set as default:

- ~ Due date 31.12.
- ~ Meter count 00000 m³
- ~ Medium cold water

As to walk-by, the WFZ166 is set to:

- ~ Annual readout
- ~ Time delay to readout day 0 days
- ~ Daily transmission time from 8 am to 6 pm
- ~ No telegram transmission on Sundays

Device combination

One add-on radio module is required per mechanical water meter prepared for wireless transmission. The add-on radio module has to be selected in line with the respective manufacturer's water meter series, as otherwise there is no guarantee that the add-on module will fit on the meter, nor that the metering function will work correctly.



Technical data

WFZ16.MO WFZ166.MO

General device data

Rated voltage	DC 3 V
Service life	12 years + 12 months reserve
Data transmission according to	EN 13757/4
Frequency band	868.0 MHz to 868.6 MHz
Transmission power	Typically 5 dBm
Transmission frequency	< 1 %
Pulse value	1 litres
Permissible ambient temperature	
during transport	-20 °C to max. +70 °C
during storage	+5 °C to +55 °C
during operation	+5 °C to +65 °C

Standards and norms

CE conformity	Directive 1995/5/EC (R&TTE Directive) Legislation concerning radio systems and tele- communications equipment (FTEG)
Protection rating	IP 65
Electromagnetic compatibility	
Interference resistance	EN 61000-6-2
Emitted interference	EN 61000-6-3
Security of IT equipment	EN 60950-1

WFZ16.EL WFZ166.EL

General device data

Rated voltage	DC 3 V
Service life	12 years + 12 months reserve
Data transmission according to	EN 13757/4
Frequency band	868.0 MHz to 868.6 MHz
Transmission power	Typically 5 dBm
Channel assignment	< 1 %
Pulse value	0.5 litres
Permissible ambient temperature	
during transport during storage and in operation	-10 °C to max. +60 °C 0 °C to max. +55 °C

Standards and norms

CE conformity	Directive 1995/5/EC (R&TTE Directive) Legislation concerning radio systems and tele- communications equipment (FTEG)
Protection rating	IP 54
Electromagnetic compatibility	
Interference resistance	EN 61000-6-2
Emitted interference	EN 61000-6-3
Security of IT equipment	EN 60950-1



Technical data

WFZ16.DM WFZ166.DM

General device data

Rated voltage	DC 3 V
Service life	12 years + 12 months reserve
Data transmission according to	EN 13757/4
Frequency band	868.0 MHz to 868.6 MHz
Transmission power	Typically 5 dBm
Channel assignment	< 1 %
Pulse value	5 litres
Permissible ambient temperature	
during transport	-10 °C to max. +60 °C
during storage and in operation	0 °C to max. +55 °C

Standards and norms

CE conformity	Directive 1995/5/EC (R&TTE Directive) Legislation concerning radio systems and tele- communications equipment (FTEG)
Protection rating	IP 54
Electromagnetic compatibility	
Interference resistance	EN 61000-6-2
Emitted interference	EN 61000-6-3
Security of IT equipment	EN 60950-1

WFZ16.WG WFZ166.WG

General device data		
Rated voltage	DC 3 V	
Service life	12 years + 12 months reserve	
Data transmission according to	EN 13757/4	
Frequency band	868.0 MHz to 868.6 MHz	
Transmission power	Typically 5 dBm	
Channel assignment	< 1 %	
Pulse value	5 litres	
Permissible ambient temperature		
during transport	-10 °C to max. +60 °C	
during storage and in operation	0 °C to max. +55 °C	

Standards and norms

CE conformity	Directive 1995/5/EC (R&TTE Directive) Legislation concerning radio systems and tele- communications equipment (FTEG)
Protection rating	IP 54
Electromagnetic compatibility	
Interference resistance	EN 61000-6-2
Emitted interference	EN 61000-6-3
Security of IT equipment	EN 60950-1



Technical data

WFZ16.AL WFZ166.AL

General device data

Rated voltage	DC 3 V
Service life	12 years + 12 months reserve
Data transmission according to	EN 13757/4
Frequency band	868.0 MHz to 868.6 MHz
Transmission power	Typically 5 dBm
Transmission frequency	< 1 %
Pulse value	1 litres
Permissible ambient temperature	
during transport	-20 °C to max. +70 °C
during storage	-5 °C to +55 °C
during operation	+5 °C to +65 °C

Standards and norms

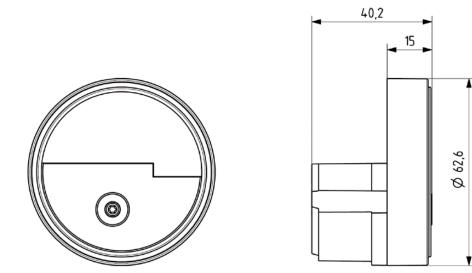
CE conformity	Directive 1995/5/EC (R&TTE Directive) Legislation concerning radio systems and tele- communications equipment (FTEG)
Protection rating	IP 65
Protection class	III
Electromagnetic compatibility	
Interference resistance	EN 301 489 EN 61000-6-2
Emitted interferenc	EN 300 220-2 EN 61000-6-3
Security of IT equipment	EN 60950-1

6/9

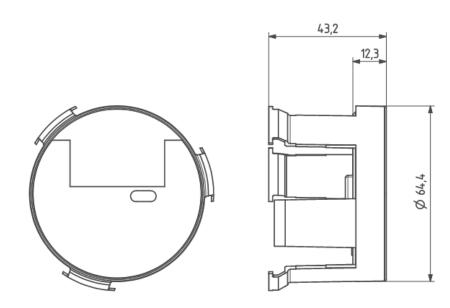


Dimensional drawing

WFZ16.MO WFZ166.MO



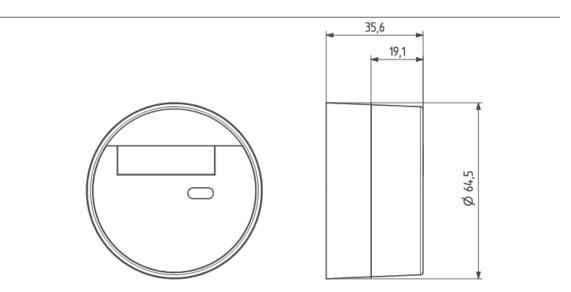
WFZ16.EL WFZ166.EL



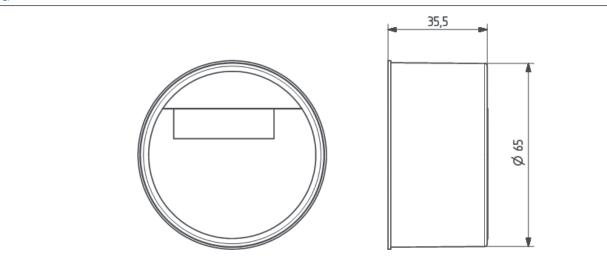


Dimensional drawing

WFZ16.DM WFZ166.DM



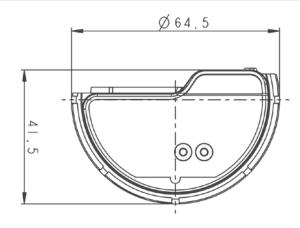
WFZ16.WG WFZ166.WG

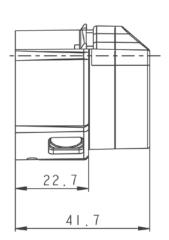




Dimensional drawing

WFZ16.AL WFZ166.AL





QUNDIS GmbH

Sonnentor 2 99098 Erfurt / Germany Tel.: +49 361 26 280-0 Fax: +49 361 26 280-175 Mail: info@qundis.com www.qundis.com

The information in this data sheet only contains general descriptions or product characteristics, which may not always apply in particular application cases and/or may be subject to change through further development of the product. Required product characteristics are then binding if they are expressly agreed when the contract is drawn up. ©2010 QUNDIS GmbH. Subject to change

9/9